



CybleTM Sensor

Cyble technology for reliable gas meter data transmission

Cyble communication modules have been designed to fulfil requirements of all gas management utilities willing to remote read their gas meters. As gas meters are an important investment for utilities, all Itron gas meters can be pre-equipped considering actual or future evolutions towards remote reading technologies. Proven by several hundred thousand installed Cyble modules, this patented technology ensures reliable, remote counting.

FEATURES & BENEFITS

The Cyble Sensor suits to various remote reading applications for residential, commercial and industrial uses. It provides:

- » LF output
 - Remote reading
 - Consumption recording
- » HF output
 - Flow analyses (datalogging)
 - Frequency/current conversion
 - Automatic control

Cyble Compatibility

The Cyble Sensor is completely compatible with all Itron gas meters equipped with the Cyble target.

- » It can be easily retrofitted and installed on meters already on the field.
- With a few easy installation steps, the meter seal and protective cap do not need to be broken or dismantled.
- » Pre-equipment is identical for all pulse values.

High Reliability

With the unique patented principle backflow and pulses are detected and compensated so that meter index and remote register are always identical. The integrity and reliability of this data is key for use in billing applications.

- » Magnetic tampering is impossible since the non-magnetic target is not influenced by an external magnet.
- » As the detection is by change of induction the unit can be operate in floaded pits.
- » It is designed to withstand harsh environments.
- » The Cyble Sensor is not sensible to pipe vibrations. Parasitic pulses do not disturb metering.
- » The Cyble Sensor complies with E.M.C. standards for protection against electromagnetic disturbances.

Output Signals

- » LF (low frequency)
- The LF output is the compensated output - backflow and pipe vibrations do not generate any pulses.

 The modules are factoryprogrammed with a K factor which, when multiplied by the HF signal, enables greater pulse weight values to be transmitted.

> LF = HF multiplied by K K = 1 / 2.5 / 10 / 25 / 100 / 1000

- » HF (high frequency)
 The HF signal detects the rotation of the Cyble target.
 HF signal = 1 pulse per revolution.
 It represents the smallest pulse weight that can be remotely transmitted.
 It remains active whenever there is a flow, whatever the flow direction is.
- » A DIR signal indicates that the HF signal corresponds to a flow of gas in either the forward or reverse direction.
- Cable cut; via a ground loop current, the condition of the cable can be monitored.

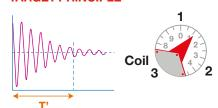
| Version | | 2-wire (a |) | 5-wire (b) |
|--|---|---|---------------------------------------|-------------------------|
| LF signal | | • | | • |
| Cable cut detection | | - | | • |
| HF signal | | - | | • |
| Direction signal | | - | | • |
| Internal power supply (battery) | | • | | • |
| Signal output | Power supply Max. Current (mA) Max. voltage (V) Max. Power (W) Polarization Type Capacitance pF | No Open Colector | 100 30 1 500 (without cable* | DC Yes Open Collector |
| Internal battery/Life time(*) | | Yes, lithium battery/12 years - Not replaceable | | |
| Length of moulded cable | | 5 | | |
| Number of conductors | | 2 | | 5 |
| Cable dimensions | | 6.6 x 2.3 round cable | | |
| Conductor diameter | | 0.9 | | |
| Working temperature | | -10/+55 | | |
| Storage temperature | | -20/+55 | | |
| Protection | | IP68 | | |
| E.M.C. standards | | EN 50081-1, EN 50081-2, EN 50082-1, EN 50082-2 | | |
| (a) standard version (b) version possible on requiting (*) Under normal application (**) Typical value = 100pF/n | s within the specified working | temperature range. | | |



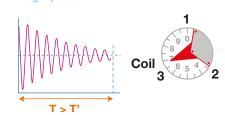
RF1 register

Pre-equipped registers with the Cyble Target

TARGET PRINCIPLE

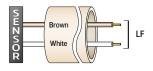


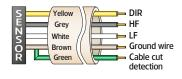
Target present



Target absent

CONNECTIONS





» 2-wires
» 5-wires

Important Note:

the fast duration of the pulse does not allow to connect electro-mechanical relays

SPECIAL FEATURES

2-wire

- No polarity to be observed.
- The signal is equivalent to a dry contact signal (e.g. reed switch).

5-wire

- Polarities must be observed for eachoutput.
- All signals have a positive value in relation to 0 V (black).
- The HF output signals is present whenever there is flow in the meter, in either direction.
- The DIR output is off when the HF signal corresponds to the forward direction of the gas.



Create a more resourceful world. Visit itron.com to learn more.

ITRON GmbH

Hardeckstraße 2 D-76185 Karlsruhe Germania

Phone: +49-721 5981 0 **Fax:** +49-721 5981 189